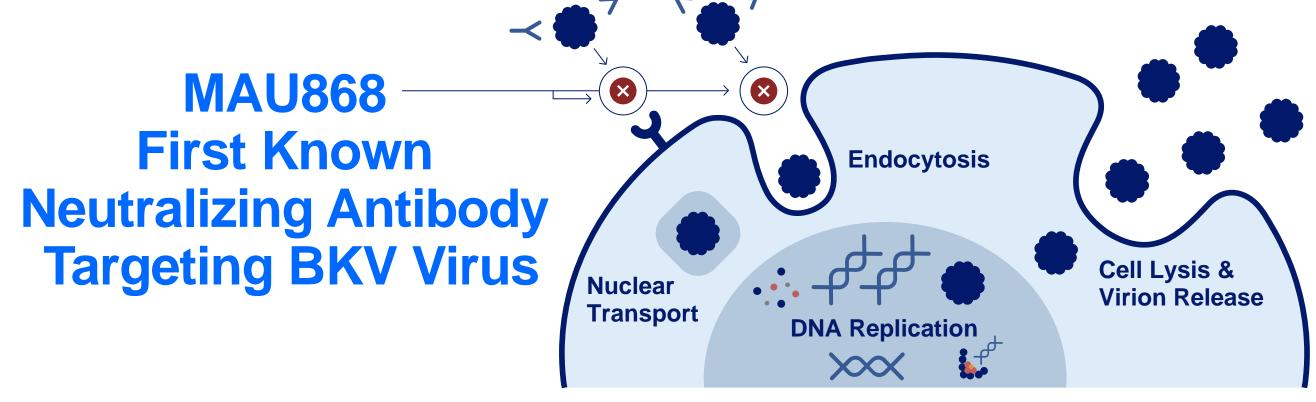


Association of baseline absolute lymphocyte count (ALC) with change in BK viral load (VL) in a randomized placebo-controlled study of **MAU868** in kidney transplant recipients

Ajit P. Limaye¹, Daniel C. Brennan², Leanne B. Gasink³, Celia J.F. Lin⁴, Stanley C. Jordan⁵ ¹University of Washington, Seattle, USA; ²Johns Hopkins School of Medicine, Baltimore, USA; ⁴Vera Therapeutics, Brisbane, USA; ⁵Cedars-Sinai Medical Center, Los Angeles, USA;

Introduction

- BK virus (BKV) is an important cause of renal allograft dysfunction and loss in kidney transplant recipients (KTR)
- Impaired cellular immunity, assessed as lymphopenia, is considered a risk factor for BKV replication and nephropathy



- MAU868 binds to a novel target that neutralizes viral infection by blocking BK virion binding to host cells
- In-vitro activity demonstrated against all major genotypes at subnanomolar potency
- ~10,000 fold more potent than IVIG in vitro
- A phase 2 randomized, placebo-controlled, double-blind study in adult KTRs with BK viremia demonstrated that MAU868 had a greater virologic response than placebo¹
- The objective of this analysis was to assess the relationship of baseline ALC with change in BK VL

Methods

- The relationship of baseline ALC to the maximum BK VL reduction from baseline through week 36 was assessed with linear regression modeling among participants in a randomized study comparing efficacy and safety of MAU868 vs placebo in KTRs with BK viremia
- Bivariate analysis for each treatment arm was performed with the maximum reduction in BK VL as a dependent variable and the following baseline factors: log BK VL, estimated glomerular filtration rate, age, body mass index, race, ethnicity, and ALC
- A multivariable model was then constructed with the maximum reduction in BK VL as a dependent variable and baseline log BK VL and ALC as independent variables
- A human BKV, quantitative real-time PCR assay performed by **Eurofins Viracor BioPharma Services was used**
- The lower limit of detection was recalculated as 26 DNA copies (c)/mL and lower limit of quantification was recalculated as 39 DNA c/mL

Week

MAU868

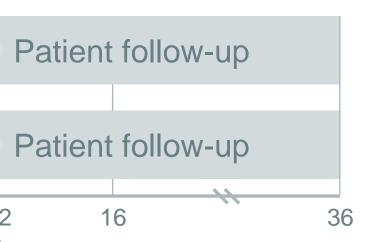
Placebo



KTRs with BK Viremia 2:1 Randomization Dose cohorts, n=12 each: 1) 1350 mg × 4 2) 6750 mg × 1 → 1350 mg × 3

Starting at baseline, all VL assays performed at a central laboratory by blinded personnel. Clinicaltrials.gov NCT04294472.

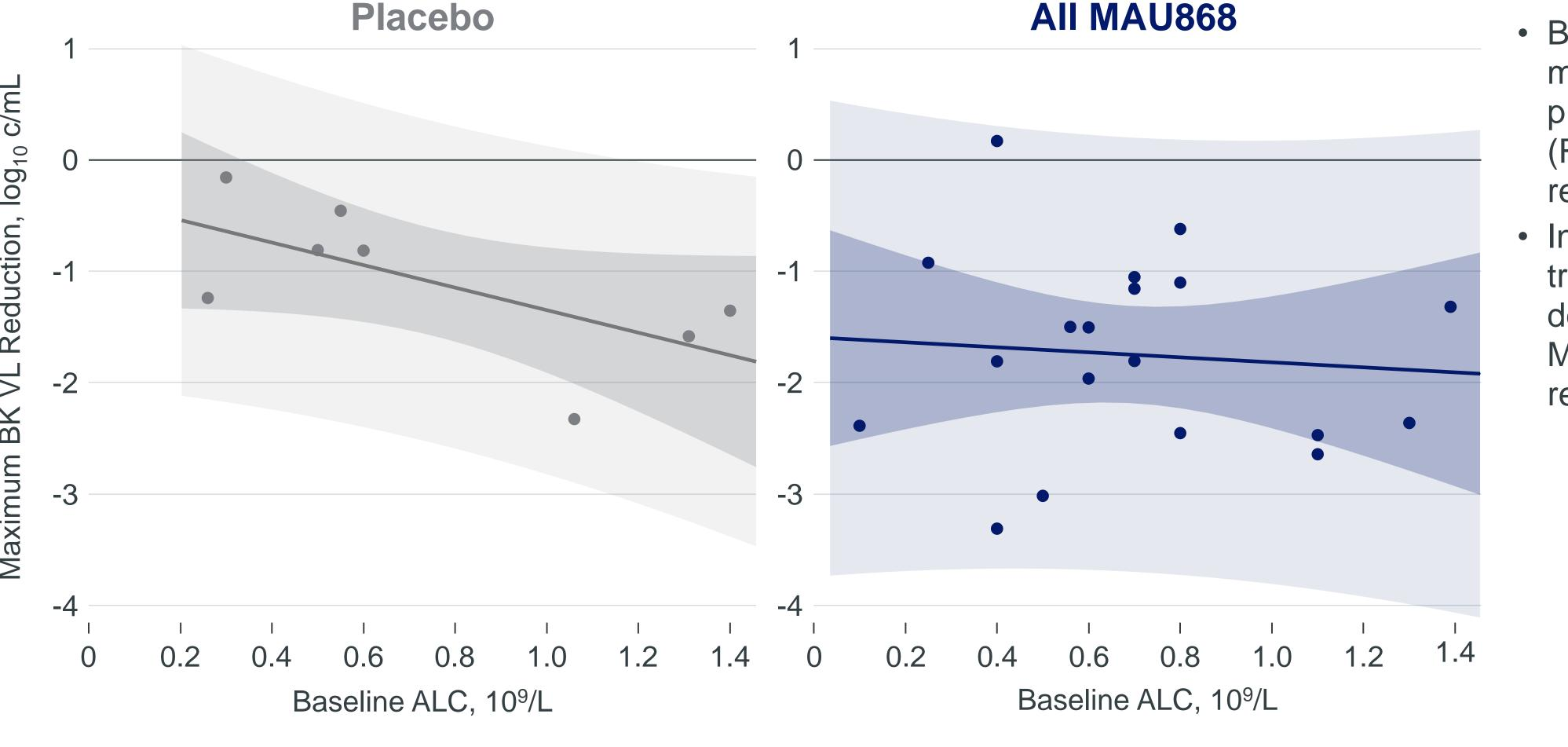




Results

Baseline Characteristics		ALL MAU868 n=20	Placebo n=8
Age, mean ± SD		58.2 ± 11.17	53.5 ± 16.85
Male, n (%)		18 (90)	5 (63)
Race, n (%)	African-American	5 (25)	4 (50)
	White	11 (55)	3 (38)
	Other	4 (20)	1 (13)
BK viremia, mean ± SD log ₁₀ c/mL		4.20 ± 0.69	4.52 ± 1.15
BKV genotype, n (%)	la	4 (20)	3 (38)
	lb-1	3 (15)	2 (25)
	lb-2	12 (60)	2 (25)
	III	0	1 (13)
	IVc-2	1 (5)	0
ALC, mean ± SD ×10 ⁹ /L		0.695 ± 0.341	0.748 ± 0.447
Prior immunosuppression decrease for BKV, n (%)		13 (65)	5 (63)

Baseline ALC vs Maximum Reduction in BK VL



Conclusions

MAU868 Demonstrated Greater Virologic Response than Placebo

BK VL reduction, median (min, max) log₁₀ DNA c/mL

Patients, n (%)

VL decreased $\geq 1 \log_{10}$ DNA c/mL from baseline

VL <lower limit of detection

VL <10³ DNA c/mL

VL <10⁴ DNA c/mL

• MAU868 is a potential first-in-class human IgG1 monoclonal high-affinity neutralizing antibody against BK virus evaluated in a Phase 2 study of kidney transplant recipients with BK viremia; those who received MAU868 had a greater virologic response than those receiving placebo, including sustained viral load reduction through 36 weeks • In this exploratory analysis, higher baseline ALC trended with greater reductions in BK viral load in placebo-treated

patients; no similar trend was identified in MAU868-treated patients

• Further investigation of the relationship between ALC and BK viral load response is warranted



Week 16		Week 36		
MAU868 n=20	Placebo n=8	MAU868 n=20	Placebo n=8	
-0.97 (-2.6, 0.8)	-0.38 (-2.3, 0.5)	-1.31 (-3.3, 0.6)	-0.85 (-2.3, 1.3)	
8 (40)	1 (13)	15 (75)	4 (50)	
3 (15)	0	6 (3)	0	
10 (50)	0	11 (55)	3 (38)	
13 (65)	3 (38)	15 (75)	5 (63)	

 Baseline ALC was associated with the maximum reduction in BK VL in the placebo but not MAU868 group (R²=0.435, p=0.08 vs R²=0.008, p=0.72, respectively)

• In the multivariable model, there was a trend between baseline ALC and decrease in BK VL in placebo but not MAU868 group (p=0.13 vs p=0.73, respectively)



Copenhagen, Denmark 15–18 April 2023